# **R-2000***i* **A**<sup>TM</sup> **Series**

# **Basic Description**

The R-2000iA series is FANUC Robotics' latest-generation, heavypayload, high-performance family of industrial robots. The R-2000iA represents an advanced evolution of the company's industry-leading S-430*i* series of robots. While maintaining many of the features of the S-430*i*, the R-2000*i*A provides even higher value through improved performance, reliability and maintainability. It features the SYSTEM R-J3iB intelligent robot control system.

# **R-2000***i***A**, the Solution for:

- Automotive spot welding and general assembly
- General industrial applications
- Part transfer
- Material removal
- Dispensing
- Machine loading

# **Benefits**

- Slim arm and wrist assemblies minimize interference with system peripherals and allow operation in confined spaces.
- Large allowable wrist moments and inertias meet a variety of heavy handling challenges.
- Many process attachment points make integration easier.
- Stationary outer arm simplifies hose and cable dressout, prolonging service life.
- Proven, reliable FANUC servo drives provide highest uptime and productivity.
- Longer maintenance intervals equate to lower operating costs.
- Fewer mechanical components reduce down time, increase mean time between failure (MTBF) and minimize spare part requirements.



- High-performance motion yields fast cycle times and high throughput.
- Wrist flange and base mounting are identical to the S-430*i*, allowing for seamless backward compatibility.
- R-2000*i*A/165F can reach all areas of S-430*i*W/165 work envelope, making replacement easy.

## **Features**

## Mechanical:

- Large work envelope with ability to reach overhead and behind
- 6 axes of motion
- Slim profile design
- RV reducers for all axes
- Elimination of counterweight increases available workspace
- Process/application cables routed through the arm
- No motors at wrist

## Control:

- B-size cabinet
- Quick change amplifier (<5 min)
- Fast boot-up time
- Easy connections to a variety of I/O, including a number of distributed I/O networks

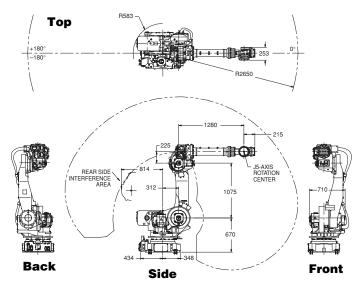
## Software:

Specific tool packages for various applications

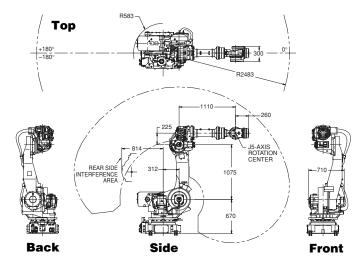
# **Options**

- Three faceplate types
- Electrically insulated faceplate
- Internal I/O cables
- Harsh environment protection
- Adjustable hard stops for J1-J2-J3
- Precision baseplate for mounting

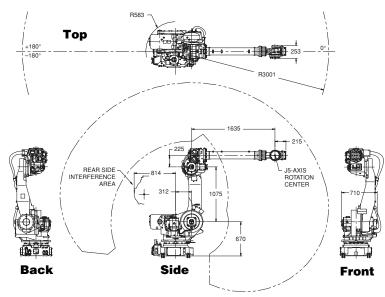
#### R-2000iA/165F



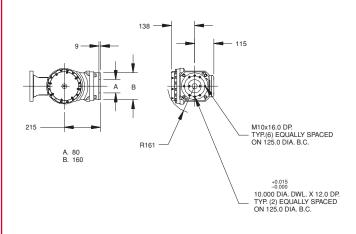
## R-2000*i*A/200F



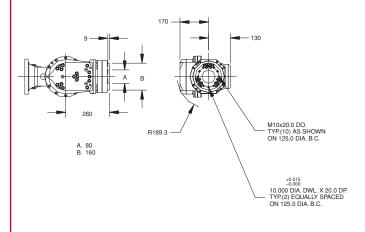
### R-2000*i* A/125L



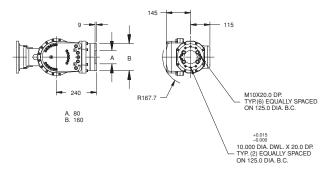
#### ISO Flange Wrist 165F, 165R, 125L



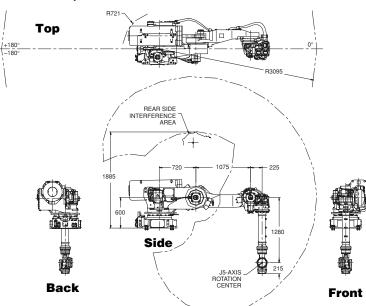
# ISO Flange Wrist 200, 200R, 200FO



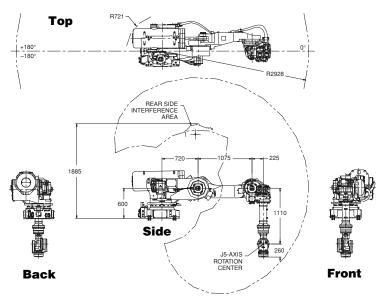
#### **ISO Flange Wrist 165CF**



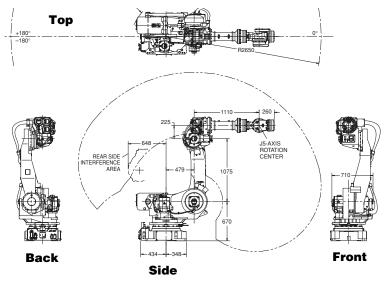
#### R-2000iA/165R



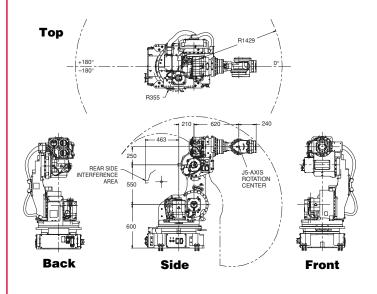
R-2000*i* A/200R



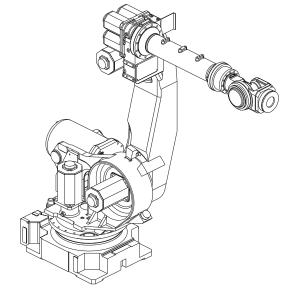
R-2000*i*A/200FO



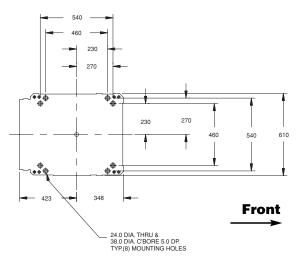
R-2000*i*A/165CF



**Isometric 165F** 



Footprint (All models)



Note: Dimensions shown in millimeters.

# **R-2000***i***A** Specifications

Items		/165F	/200F	/125L	/165R	/200R	/165CF	/200FO	
Axes		6	6	6	6	6	6	6	
Payload - Wrist (kg)		165	200	125	165	200	165	200	
- J3 Arm (kg)		25	25	20	25	0	25	25	
- J2 Base (kg)		550	550	550	550	550	550	550	
Reach (mm)		2650	2483	3001	3095	2928	1429	2650	
Repeatability (mm)		± 0.3	± 0.3	± 0.3	± 0.3	± 0.3	± 0.3	± 0.3	
Interference radius (mm)		583	583	583	721	721	355	583	
Motion range (degrees)	J1	360	360	360	360	360	360	360	
	J2	135	135	135	185	185	165	135	
	J3	362	367	352	365	365	250	350.4	
	J4	720	720	720	720	720	720	720	
	J5	250	250	250	250	250	250	250	
	J6	720	720	720	720	720	720	720	
Motion speed (degrees/sec.)	J1	105	90	105	105	90	110	90	
	J2	105	85	105	90	85	90	85	
	J3	105	90	105	105	90	100	90	
	J4	130	110	170	130	110	130	110	
	J5	130	110	170	130	110	130	110	
	J6	210	155	260	210	155	210	155	
Wrist moment (kgf∙m)	J4	94	130	60	94	130	93	130	
	J5	94	130	60	94	130	93	130	
	J6	47	70	35	47	70	46	70	
Wrist inertia <sup>1</sup> (kgf•cm•s <sup>2</sup> )	J4	800	1200	600	800	1200	900	1200/2200	
	J5	800	1200	600	800	1200	900	1200/2200	
	J6	410	600	230	410	600	450	600/2000	
Mechanical brakes		All axes	All axes	All axes	All axes	All axes	All axes	All axes	
Mechanical weight (kg)		1210	1240	1230	1540	1570	1050	1310	
Mounting method		Floor	Floor	Floor	Shelf	Shelf	Floor	Floor	
Installation enviro	nment								
Ambient temperat	ure °C			0	to 45				
Humidity		Normally: 75% or less Short term (within a month): 95% or less No condensation (No dew or frost allowed)							
Vibration (m/s	s <sup>2</sup> )			4.9 or less	(0.5G or less)				
IP Rating				Wrist & J3 arm IP67,	rest IP54 (IP55 option	nal)			
Purpose		Floor mount	Heavy duty flooor mount	Long arm floor mount	Shelf mount	Heavy duty shelf mount	Compact floor mount	Floor mount - forward option	

#### Notes:

 $(1) \quad \ \ \text{Allowable load inertia at wrist can be switched by software parameters.}$ 

	F	ANUC Robotics
FANUC Robotics America, Inc. 3900 W. Hamlin Road Rochester Hills, MI 48309-3253	Charlotte, NC (704) 596-5121	Toronto, Canada (905) 812-2300
(248) 377-7000 Fax (248) 276-4133	Chicago, IL (847) 898-6000	Montréal, Québec (450) 492-9001
For sales or technical information, call: 1-800-47-ROBOT	Cincinnati, OH (513) 754-2400	Aguascalientes, Mexico 52 (449) 910-8000
	Los Angeles, CA (949) 595-2700	Sao Paulo, Brazil (55) (11) 3955-0599
marketing@fanucrobotics.com www.fanucrobotics.com	Toledo, OH (419) 866-0788	

©2003 FANUC Robotics America, Inc. All rights reserved. FANUC ROBOTICS LITHO IN U.S.A. FRNA-5/03